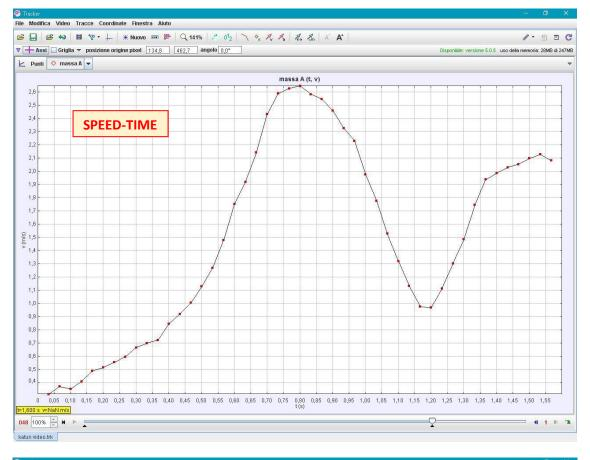
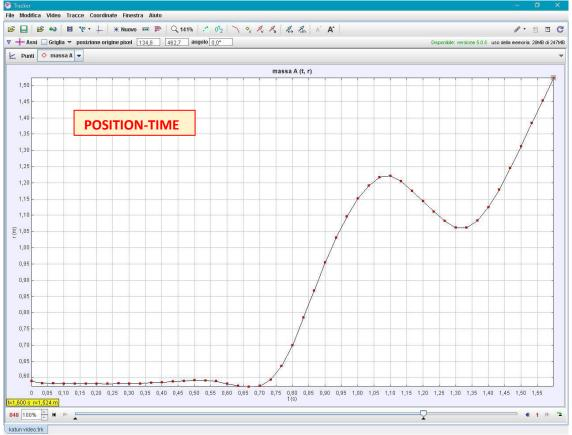
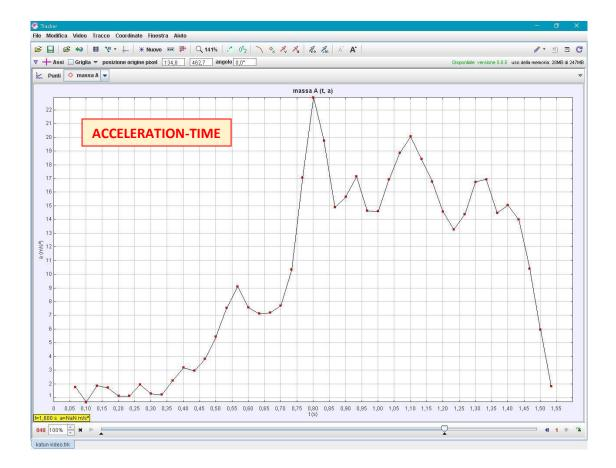
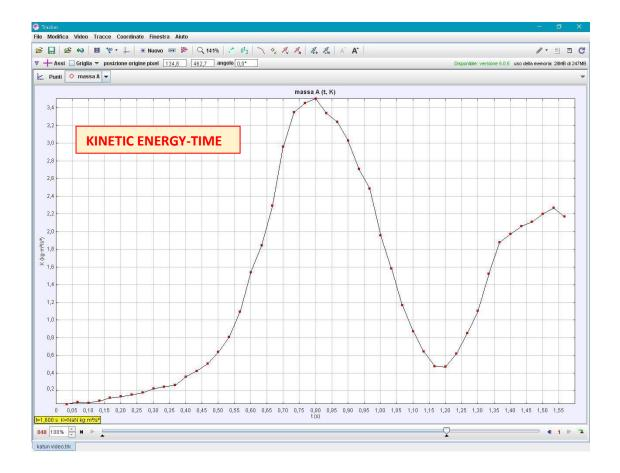


## These are the graphs we made with tracker on our model:









## TABLE WITH RESULTS

😂 👐   📕 № • ↓   ¥ Nuovo 🚥 👺   Q 141%   👶 01 <sub>2</sub>   🥆 🗞 🗛 🗛 / ▲ 🚛   /	A .	0 -	<u> </u>	
+ Assi □ Griglia マ posizione origine pixel 134,8 462,7 angolo 0,0°		uso della memoria: 28MB		
ti 🔷 massa A 👻				
t (s)	r (m)	a (m/s²)	v (m/s	
0,000	0,590			
0,033	0,584		0	
0,067	0,583 0,582	1,781 0,670	0	
0,100	0,582	1,873	0	
0,133	0,582	1,873	0	
0,107	0,582	1,725	0	
0,200	0,562	1,124	0	
0,233	0,583	1,124	0	
0,207	0,583	1,954	0	
0,333	0,582	1,220	0	
0,333	0,585	2,254	0	
0,400	0,586	3,201	0	
0,433	0,588	2,964	0	
0,467	0,590	3,828	1	
0,500	0,592	5,458	1	
0,533	0,592	7,570	1,	
0,567	0,590	9,124	1	
0.600	0,581	7,587	1	
0,633	0,575	7,135	1	
0,667	0,573	7,197	2	
0,700	0,574	7,719	2	
0,733	0,595	10,35	2	
0,767	0,637	17,08	2	
0,800	0,700	22,93	2	
0,833	0,786	19,75	2	
0,867	0,869	14,89	2	
0,900	0,955	15,66	2	
0,933	1,031	17,17	2	
0,967	1,096	14,63	2	
1,000	1,153	14,60	1	
1,033	1,191	16,94	1	
1,067	1,218	18,87	1	
1,100	1,222	20,08	1	
1,133 1,167	1,205 1,176	18,42 16,77	1	
1,167	1,176	14,57	0	
1,200	1,144	14,57	1	
1,233	1,112	13,28	1	
1,207	1,083	16,75	1	
1,333	1,002	16,94	1	
1,353	1,002	14,50	1	
1,400	1,126	15,05	1	
1,433	1,179	14,02	2	
1,455	1,246	10,43	2	
1,500	1,312	5,981	2	
1,533	1,385	1,829	2	

🗌 katun video.trk