

#### **ODYSSEY-**

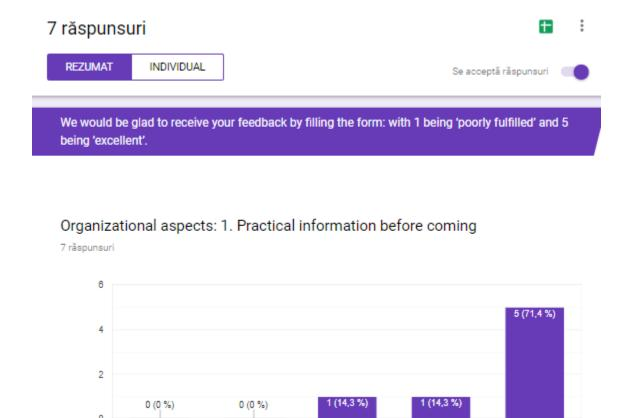
## MIGRATION AND ITS INFLUENCE ON TEENAGERS

2017-1-DE03-KA219-035513\_3



# OMIT EVALUATION SHEET FOR TEACHERS PARTICIPATING IN TTLA4 Braunschweig/ Germany/ 10-16.02.2019

For a good informations structure, according to the graph automatically suggested by the computer, we gouped the items in grups, each contains 4 items, with the mention that the answers' distribution are displayed after each grup of items; were registrated 7 answers, belongs students implicated in the Reunion of Braunscweig.



Referring to **Practical Information before coming**, most of the participating teachers chose variant 5 (71.4% of the total), the rest choosing variant 3 and 4 (14.3%





#### **ODYSSEY-**

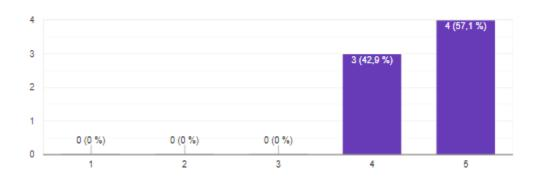
## MIGRATION AND ITS INFLUENCE ON TEENAGERS

2017-1-DE03-KA219-035513\_3

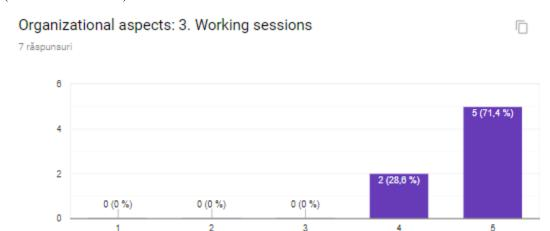


## Organizational aspects: 2. Accommodation / Meals and drinks

7 răspunsuri



Most of the participating - 4 teachers chose variant 5 (57.1% of the total), and 3 persons (42.9% of the total) chose variant 4.



To this item **Working Session**, variant 5 was chosen by 5 teachers (71.4%) and variant 4 was chosen by 2 teachers (28.8%% of the total)



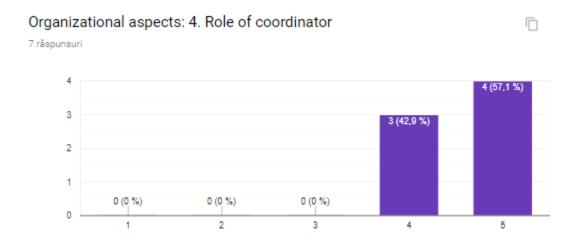


## **ODYSSEY-**

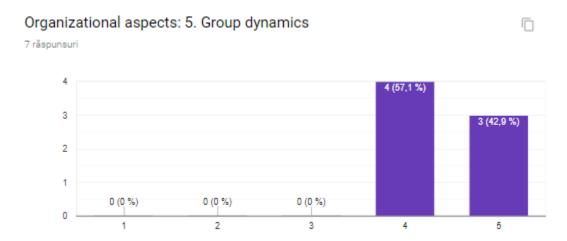
## MIGRATION AND ITS INFLUENCE ON TEENAGERS

2017-1-DE03-KA219-035513\_3





4 teachers (57.1% of the total) appreciated the **role of coordinator** with 5 and 3 teachers (42.9%) with 4.



**Group dynamics** was appreciated with variant 4 by 4 teachers (57.1% of the total), and with variant 5 by 3 teachers (42.8%) by 3 teachers.



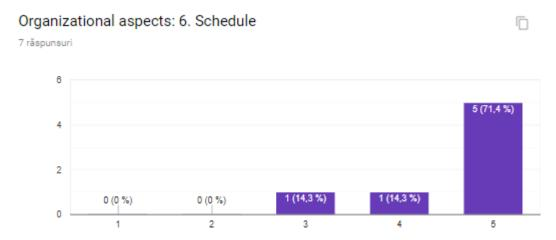


#### **ODYSSEY-**

## MIGRATION AND ITS INFLUENCE ON TEENAGERS

2017-1-DE03-KA219-035513\_3

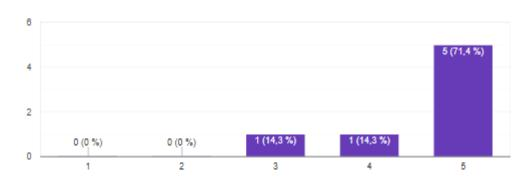




To the item **Schedule**, the variant 5 was chosen by 5 persons (71.4% of the total) and the variants 4 and 3 by 1 person (14.3%) each of them.

# Organizational aspects: 7. Time planning

7 răspunsuri



To this item, the majority of teachers (71.4%) have chosen variant 5, and variant 3 and 4 were chosen only by a teacher(14.3%).





#### **ODYSSEY-**

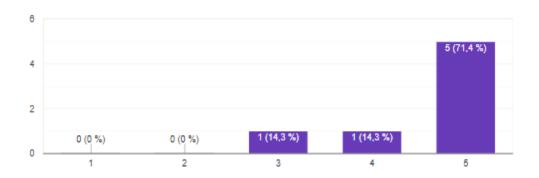
## MIGRATION AND ITS INFLUENCE ON TEENAGERS

2017-1-DE03-KA219-035513\_3



Organizational aspects: 8. Meetings: logistics

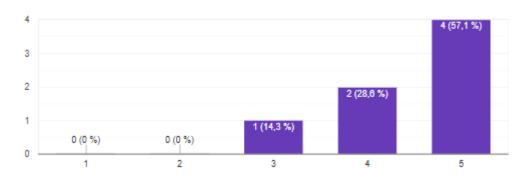
7 răspunsuri



At this item, the answer's distribution is the same: the majority of teachers (71.4%) have chosen variant 5, and variant 3 and 4 were chosen only by a teacher (14.3%).

How did the meeting correspond to your expectations : 1. Presenting the effects of migration (made by each country)

7 răspunsuri



4 teachers were chosen variant 5 (57.1%), 2 teachers variant 4 (28.8%) and one teacher (14.3%) was chosen variant 3





#### **ODYSSEY-**

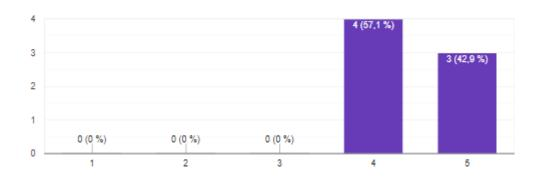
## MIGRATION AND ITS INFLUENCE ON TEENAGERS

2017-1-DE03-KA219-035513\_3



How did the meeting correspond to your expectations : 2. Trips and introducing host country

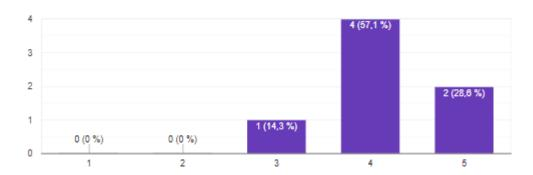
7 răspunsuri



4 teachers (57.1%) were chosen variant 4 and 3 teachers (42.9%) variant 5.

How did the meeting correspond to your expectations : 3. Culture and tradition presentation

7 răspunsuri



The majority of the teachers, 4 (57.1%) have chosen variant 4, 2 teachers (28.6%) variant 5 and only one teacher chosen variant 3.





#### **ODYSSEY-**

## MIGRATION AND ITS INFLUENCE ON TEENAGERS

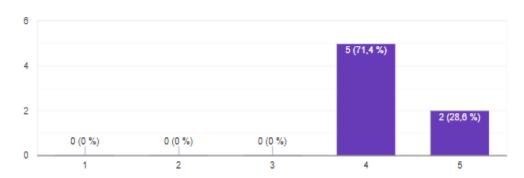
2017-1-DE03-KA219-035513\_3



 $\Box$ 

How did the meeting correspond to your expectations: 4. Workshops about migration

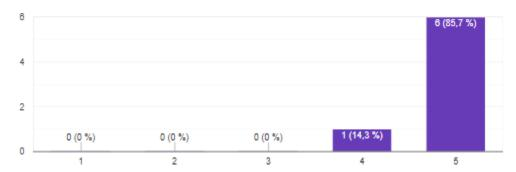
7 răspunsuri



And at this item, like the precedent, the majority of the teachers (71.4%) have chosen variant 4; variant 5 was chosen by 2 teachers (28.6%)

How did the meeting correspond to your expectations: 5. Interviews with  $\ \ \Box$  immigrants from school

7 răspunsuri



Interviews with immigrants were very interesting for the teachers. 6 of them. They were chosen variant 5 (85.7%) and variant 4, (14,3%).





## **ODYSSEY-**

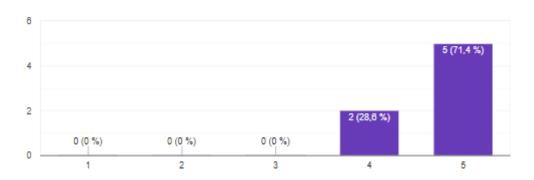
## MIGRATION AND ITS INFLUENCE ON TEENAGERS

2017-1-DE03-KA219-035513\_3



How did the meeting correspond to your expectations: 6. visit the Bremerhaven Migration Center

7 răspunsuri



Variant 5 was chosen by 5 teachers (71.4%) and variant 4 by 2 teachers (28,8%) **The strong points of the meeting** were:



#### The weak points of this meeting were:

Un răspuns

None

## Was there something missing? / Other comments?

Was there something missing? / Other comments?

Un răspuns

No

'Acest proiect este finantat cu sustinere din partea Comisiei Europene. Această publicatie [comunicare] reflectă doar vederile autorului, iar Comisia nu poate fi făcută responsabilă pentru utilizarea informatiei pe care o contine.'

