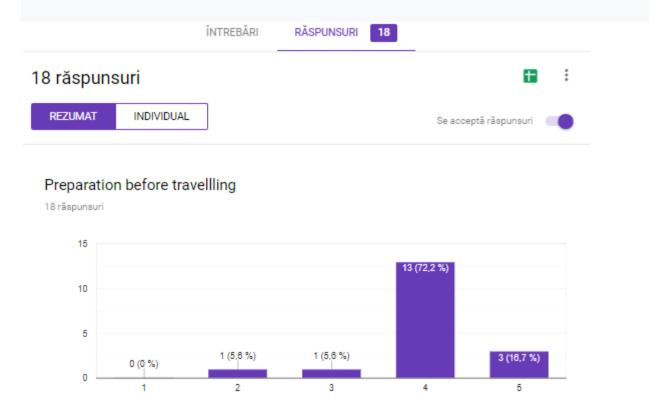
In Buzau, "we discovered new cultures, meeting new people and being with my Romanian partner and his family"

Students from 4 countries were present at Buzau at the OMIT project meeting. In a warm, friendly, age-centered atmosphere, the students debated the issue of migration and its influence on children with their parents gone.

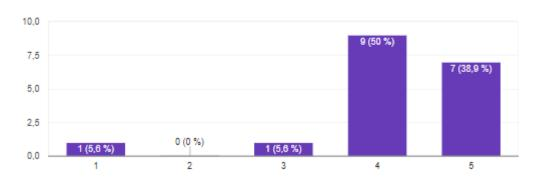
The results of the satisfaction questionnaire applied to the final are the following



Most students (13) chose variant 4 (72.2%), 3 students chose variant 5 (16.7%) and variants 2 and 3 were chosen by 1 one student each of them.

Travelling

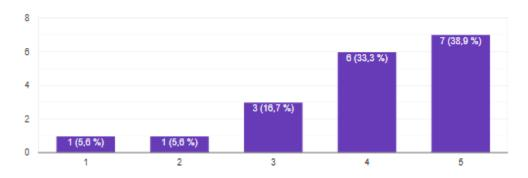
18 răspunsuri



Most students (9) chose variant 4 (50%), 7 students chose variant 5 (38.9%) and variants a and 3 were chosen by one student each of them.

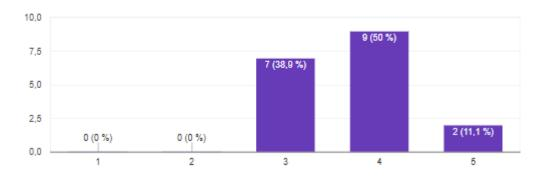
Accomodation

18 răspunsuri

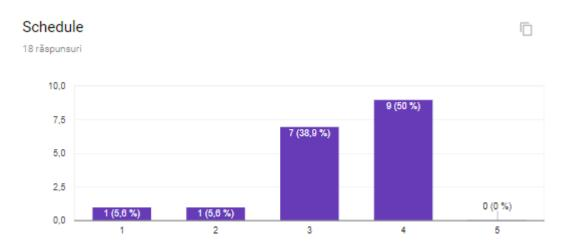


Variant 5 was chosen by 7 students (38.8%), variant 4 by 6 students, variant 3 by 3 students and variant 1 and 2 were chosen by 1 student each of them.

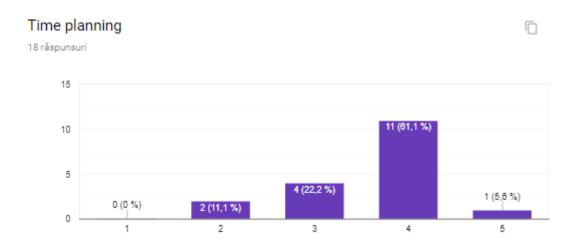
Food



Most students (9) chose variant 4 (50%), 7 students chose variant 3 (38.9%) and one student chose variant 5.



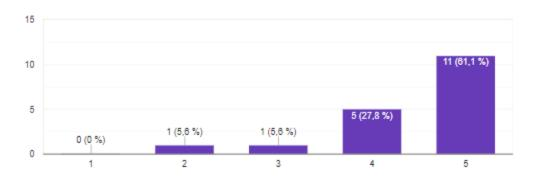
And at this item, most students (9) chose variant 4 (50%), 3 students chose variant 3 (38.9%) and variants 1 and 2 were chosen by one student each oh them.



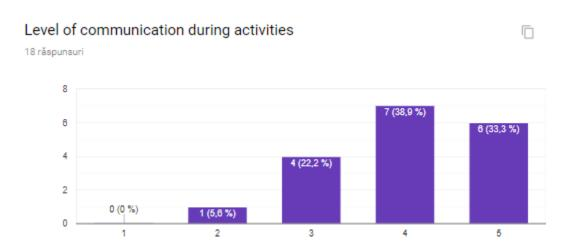
Most students (11) chose variant 4 (61.1%), 4 students chose variant 3, 2 students chose variant 2 and one student chose variant 5.

Team work

18 răspunsuri



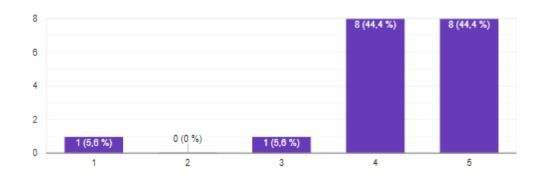
Most students (11) chose variant 5 (61.1%), 5 students chose variant 4 (27.8%) and variants 2 and 3 were chosen by one student each



Most students (7) chose variant 4 (38.9%), 6 students chose variant 5, 4 students chose variant 3 and one student chose variant 2.

Level of communication during free time

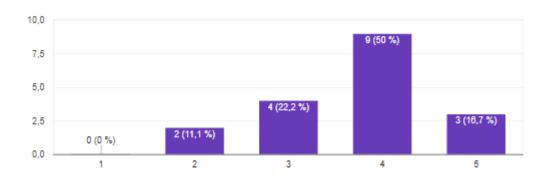
18 răspunsuri



Variants 4 and 5 were chosen by 8 students each (44.4%), and variants 1 and 3 by one student each.

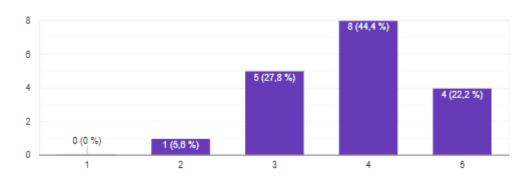
Variety of activities

18 răspunsuri



Variety of activities was appreciated with variant 4 by the most students (50%), with 3 variant by 4 students, with variant 5 by 3 students and with 2 variant by 2 students.

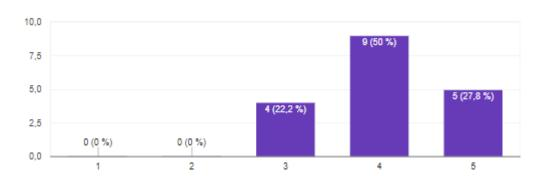
Guidance during activities



Variant 4 was chosen by 8 students (44.4%), variant 3 by 5 students, variant 5 by 4 students and variant 2 by 1 student.

Teachers' involvement

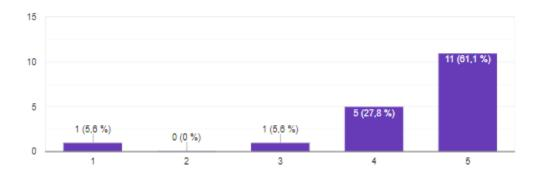
18 răspunsuri



Variant 4 was chosen by 9 students (50%), variant 5 by 5 students and variant 3 by 4 students

Free time

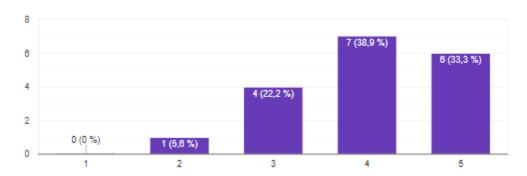
18 răspunsuri



Most students (11) chose variant 5 (81.8%), 5 students chose variant 4, and variants 1 and 3 were chosen by one student each of them.

Cultural aspects of mobility

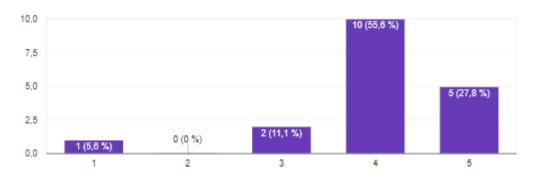
18 răspunsuri



Most students (7) chose variant 4 (38.9%), 6 students chose variant 5, 4 students chose variant 3 and one student chose variant 2.

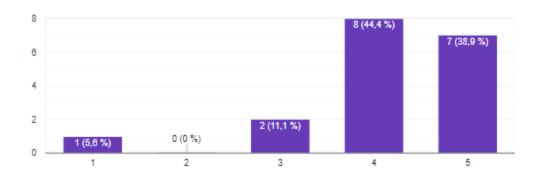
Improvement of intercultural knowledge

18 răspunsuri



Most students (10) chose variant 4 (55.6%), 5 students chose variant 5, 2 students chose variant 3 and one student chose variant 1.

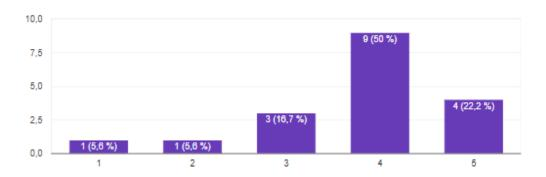
Improvement of language skills



Variant 4 was chosen by 8 students (44.4%), variant 5 by 7 students, variant 3 by 2 students and variant 1 by one student.

Changing your attitude towards issues of migration

18 răspunsuri



Most students (9) chose variant 4 (50%), 4 students chose variant 5, 3 students chose variant 3 and variants 1 and 2 were chosen by one student each of them.

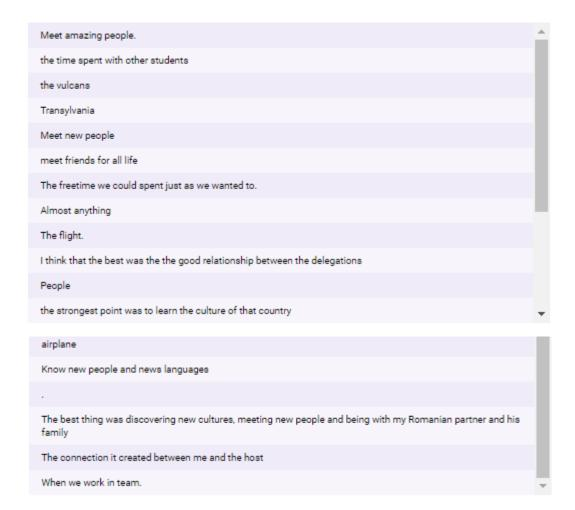
Where your expectations realised?

18 răspunsuri



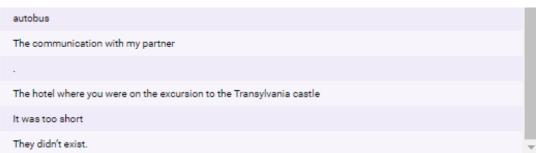
The majority of students considered that their expectation were realized.

What was the strongest point of the mobility?



What was the weakest point of the mobility?





What are your suggestions to make improvements in organizing such event?



