

WHY ETWINNING IN PRIMARY SCHOOLS?

eTwinning Seminar Democratic participation in Helsinki
December 2019

ME?

- Primary school teacher in Mäntsälä, southern Finland
- Teacher since 1995
- eTwinning teacher since 2005
- Ambassador since 2007
- Over 60 project with7-13 year old pupils



CONTENT OF THE PRESENTATION

- Why to have eTwinning projects in Primary school?
- Democratic participation?
- Some project examples
- Some examples of tools to use in projects
- Questions?



WHY ETWINNING IN PRIMARY SCHOOLS?

- Lots of "wow"-moments, good experiences
- Usually easy to organize in class teacher system
- Motivating way to learn
- Children often want to do their best in the project
- Good way to incorporate different pupils to same project (Different tasks and roles)
- In the curriculum in many countries
- "Answer" to various situations

DEMOCRATIC PARTICIPATION?

Two ways of seeing this:

- I. The theme of the project
- 2. Any theme, but the decision making is made democraticly as much as possible

ETWINNING PROJECTS


- They can be any kind!
- 2-100 partners
- I hour 5 years
- simple challenging
- fun serious

Think, what your pupils need and invent the project!

SOME EXAMPLES

THE BLUE-WHITE FRIENDS

- 2 classes, Finland and Greece
- children 7-8 years old
- my very first project!
- different topic each month
- we looked at the material and talked about it
- pictures important
- "we did something here, you did there"



DIFFERENT THEME EACH MONTH

The project

Stuff to do for the kids

September + October 2007

April+May 2007: Hobbies

March+April 2007: The Easter

February+March 2007: School

subjects

January 2007 - ?: The weather and

climates

November + December 2006:

Christmas

September+October 2006: My school

May+June 2006: drawings of the

families

May 2006: Telling about myself!

THE RESULTS

real use for a foreign language right away

Simple senctances, but still you used the other language!

motivation to learn

makes more sense to introduce youself to a stranger than you own classmate

Pride

It made the kids proud to introduce their own surroundings.

SPEAKING ENGLISH RIGHT AWAY!

- two classes, Finland and France
- children 8-9 years old
- just started to study English
- a Skype call once a week
- everyone talked, taking turns
- others listened, doing something quiet
- always something interactive
- "We did something together at the same time"





THE RESULTS

exellent results with learning English

everyone heard the same sentances many times

real use for a foreign language right away

you need to speak English to be understood

motivation to learn


makes more sense to introduce youself to a stranger than you own classmate

courage

the children are not afraid of using the language in other situations

FINGERM - THE FISH

- two classes, Finland and Germany
- children 9-12 years old
- a story, Fisherman's wife, was divided half
- the Germans draw pictures to the other half, the Finns the other
- the story was recorded both in German and in Finnish to the PowerPoint presentation
- "we worked separately, but towards the same presentation"















THE RESULTS

Good results with learning about the things we share

Same stories, same looking kids etc.

Lots of drawing

You had to use your imagination

The use of ICT

The kids learned to use PowerPoint, to record voice etc.

Performing

The kids showed the results to entire school

WE SING, YOU SING

- 6 classes from different countries
- children 8-12 years old
- we chose songs which have lyrics in all the languages
- the songs were recorded in your own language for the others to learn
- same songs were recorded again, when we used the foreign languages
- "We did something separately, but shared the results and used them in producing new things"



And now, please stand up!


Let's learn some Finnish and exercise!





THE CHILDREN AROUND EUROPE LEARNED FINNISH!





THE RESULTS

Good results with learning about the things we share

Same songs, even if different languages

Even the cows speak different language, as we learned...

- Lots of motivated singing
- The kids learned to be filmed

Relaxed situations, "let's do this together"

- Something to do at the music lessons
- A lot of fun!

YOU + ME = FUN!

- 2 classes, Finland and The Netherlands
- children 8 years old
- children looked around and created math problems from their surroundings
- teachers translated them into English
- children at the other country tried to solve the problems sent by the other ones
- "We made something for you and you made for us"







Sari Auramo, 2019

How many boys are in our class?
How many girls are in our class?
How many children in total?

Love from Sylvie and Sem

THE RESULTS

Good results with learning about the things we share

Same math

Similar looking children

Math around us?

What kind of mathematical problems can you see around you?

A lot of fun!

APPLICATIONS AND TOOLS

 You can use what ever applications or tools you have available

Anything you would use in your class anyway New tools or applications

- Share the results in internet, usually in Twinspace
- Often different things can be embeded
- The project platform can also be be

```
your school's web page some blog etc.
```

OTHER TOOLS TO USE - MY EXPERIENCES

BLOGGER

European Chain reaction Schoolovision



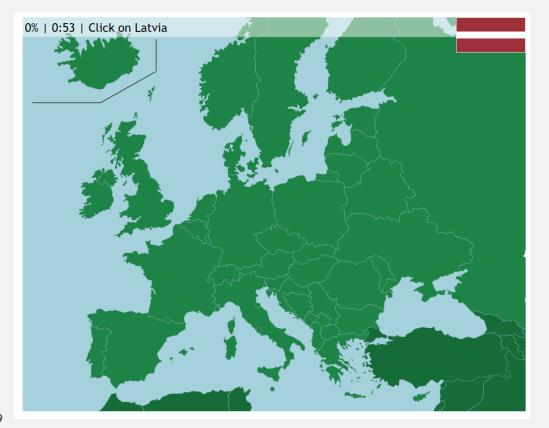
The link to actual project platform is in Twinspace.

ANSWERGARDEN



ONLINE MAP-GAMES

https://www.seterra.com/



The songs from Finland!

Team 1

http://www.youtube.com/watch?v=D4osfbh7Q_g&feature=related Fintelligens – Kaikki peliin

http://www.youtube.com/watch?v=4HTMzUEF-kE&feature=related Rölli- Häläpäti hämmää

Team 2

http://www.youtube.com/watch?v=Sq-rswNGFis&feature=related Rölli-Omituisten otusten kerho

http://www.youtube.com/watch?v=TfOvg3uzul4 Elastinen-Jarruta

Team 3

http://www.youtube.com/watch?v=79_yatvKpLA

Fintelligens- Hoida homma

http://www.youtube.com/watch?v=dfxrlovXZal Elastinen- Anna sen soida

Team 4

http://www.youtube.com/watch?v=zeZ4jZZJrnA&feature=related Rölli – Tässä tulee rölli

http://www.youtube.com/watch?v=PB3nr1CmbhM Benny Törnroos – Käy muumilaaksoon

team 5

http://www.youtube.com/watch?v=77ey1aWDnyY Sunrise Avenue :Fairytale Gone Bad

http://www.youtube.com/watch?v=pFCJBhj8ooc

Fintelligens - Mikā Boogie

YOUTUBE

A great way to publish videos!

Videos are embeded to Twinspace or the links are in Twinspace.

My school: Riihenmäen yhtenäiskoulu

VIMEO

Another way to

publish your

videos!

Links or embedded

films to Twinspace!



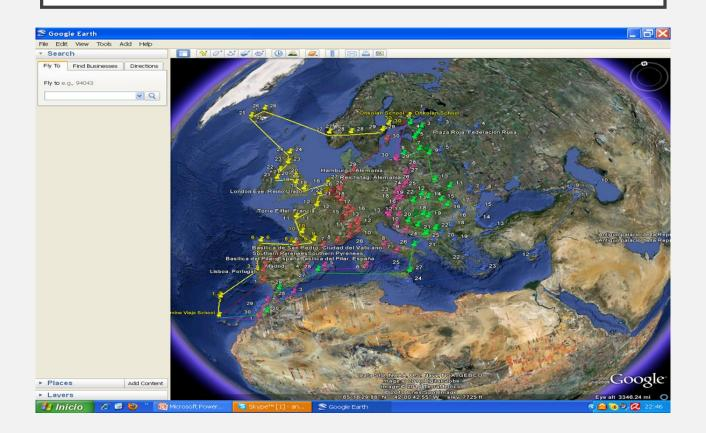
SKYPE

The timetables of the are in Twinspace





GOOGLE EARTH



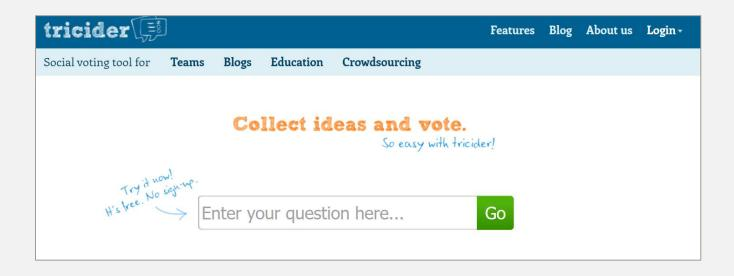
LEARNING APPS

https://learningapps.org/

You can made your own games or use the ones already there. Easy to embed!

Learning English Christmas words

TRICIDER (FOR VOTING)



Plastic Free Baltic Sea -logo voting

Thank you for listening!

I hope you found some of the ideas and information usefull!

sari.auramo@gmail.com