
# eTwinning project 2019-20 ΣΤ΄1

## THE BOOK OF THE FOUR SEASONS'

Students 8 to 14 years old will create a collaborative book of stories related to the four seasons and they will share them with all the partners during a live reading session.






### Parental consent

### Project partners





At the beginning of the project students were invited as members of the TwinSpace, they were informed about the project netiquette and discussed the e-safety rules.

# Pupils and teachers did some creative work and prepared some games on seasons.

This is the presentation of our project.

https://youtu.be/WbKSqf6qNWk

Netiquette of the project

https://youtu.be/8KodYkySvkY

Games on seasons


https://www.jigsawplanet.com/?rc=play&pid=0be171 c8aa35&fbclid=IwAR2ovKHWSeKb2yK4qVcKjZuE US-MKzVnZq8KbcU1cdqIMUZ8sgxH9Prj1NY

# Presenting the project to the students

https://twinspace.etwinning.net/

90022/home

https://youtu.be/Od8B7TA3d3k




# Working on the project in

class







https://youtu.be/JenIH-68rDs







# Playing and learning!






https://youtu.be/CT8ADTjZDx8

# Our English and eTwinning corner!





# New Year cards exchange

https://youtu.be/rPUiTUIrebA











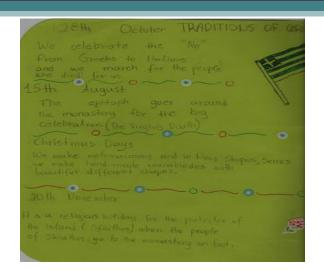
# The Book of the Four Seasons

### Students' work



https://youtu.be/Vyshl-iQu4l

https://youtu.be/8kylf9baNfE









# Antibullying day





### Happy carnival party!!

https://youtu.be/yBtWroLHmh4


We started creating a Kahoot game for students to play and learn e-safety in the classroom; Tricider to write our ideas for the project and to vote them; we also prepared some games on seasons. We created a Facebook group and a Whatsapp group of the project. We distributed the project tasks using a table where we wrote the pages which we were available to prepare. We used Forums and we had online meetings with students and teachers.





# Pupils and teachers also introduced themselves through texts, videos, avatars, and chose the project logo.





### Raseiniai Saltinis Progymnasium, Lithuania

Class 5c Link



Ezgi Bhdr. Yavuz Selim İlkokulu

#### Ezgi (Leyla BELDAĞLI)-YAVUZ SELİM PRIMARY SCHOOL

Hi, I am Ezgi. I am 10 years old. I love writing stories and meeting new people. I am sure it will be a good project.



Vassiliki Liberiou, 6th grade, Skiathos team-

### interesting project.



Vasso Liberiou, 6th grade, Skiathos team-Greece

Introducing myself






SKIATHOS TEAM-GREECE,6TH GRADE, VASSO LIBERIOU

introducing ourselves Philippos







#### Yana (Tülin Aktürk -Halıcı Ahmet Urkay Anatolian High School, Turkey)

Hi! I'm a student at Halici Ahmet Urkay Anatolian High School. I like playing voleyball. dancing and walking with dogs. I really enjoy being here. Nice to meet you all!!!!



Şilan (Tülin Aktürk -Halıcı Ahmet Urkay Anatolian High School, Turkey)

Hello I'm Şilan. I'm studying for university this year. I'm studying

### https://youtu.be/FSd3zI3 LUzk

am at 6th grade student. I love English lessons. My favourite season is summer. Nice to meet you. Zeynep A. Salih Onaran IHO Develi, Kayseri-TURKEY

### Fatma Kul-50.yıl secondary school

Ceren introduced herself via Voki Link



Hike solving problems.

Fatma Kul-50.yıl secondary school

İbrahim

Hi I am Enes I am 13 Years Old I want a be Software Engineer I love Computer games And I am From Eskisehir İn Turkey



### Fatma Kul-50.yıl secondary school

Yağmur

Hi!I'm Beste.I'm twelve years old. I attend Atatürk Secondry School I live in Eskişehir in Turkey I want to be genetic engineer.




### Başak BOSTANCI-Atatürk Secondary School -TURKEY

Students introduce themselves

Lijana Ivoskiene, Raseiniai Saltinis Progymnasium, Lithuania

Class 7c Link





### SKIATHOS TEAM-GREECE,6TH GRADE, VASSO LIBERIOU

Introducing ourselves Helena





### SKIATHOS TEAM-GREECE,6TH GRADE, VASSO LIBERIOU


introducing ourselves Athanasia





0/







We created a collaborative presentation about the seasonal celebrations of our countries. We used Google Presentations. We uploaded texts, pictures, and videos on special seasonal celebrations of our region or town.

https://drive.google.com/drive/recent



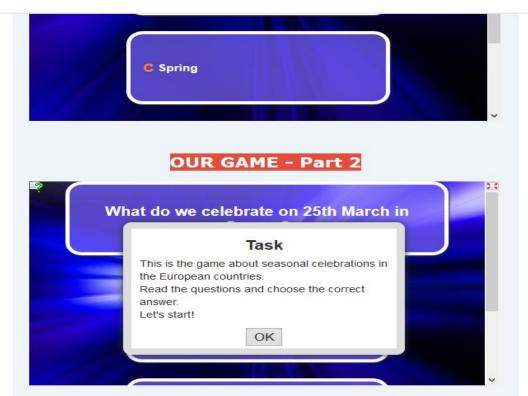
https://youtu.be/PVXU-f3VdTA

https://youtu.be/nYqilCmhupQ

Students created a collaborative game with LearningApps. They used the app " The millionaire". Every school wrote five questions about the seasonal celebrations of their country and the questions were added to the game.

https://learningapps.org/create?edit=pc3c2s

50j19&ret=1



https://youtu.be/dGssTLBekBc

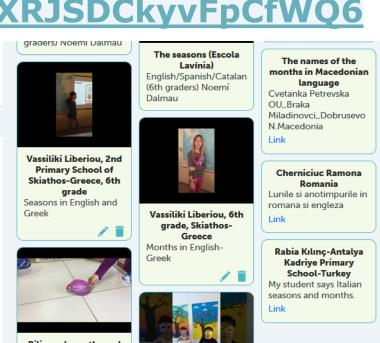
The third common outcome was the Multilingual Video Dictionary on months and seasons. Each school created a video of our students saying the months and seasons in English and in their own language. All the videos were uploaded to an ebook made with Book Creator.

https://read.bookcreator.com/BjCbkDW4HDhsaMHlylltzraSxTj1/BDkD XRJSDCkyvFpCfWQ6

W

https://youtu.be/cc0xcPa3 nE

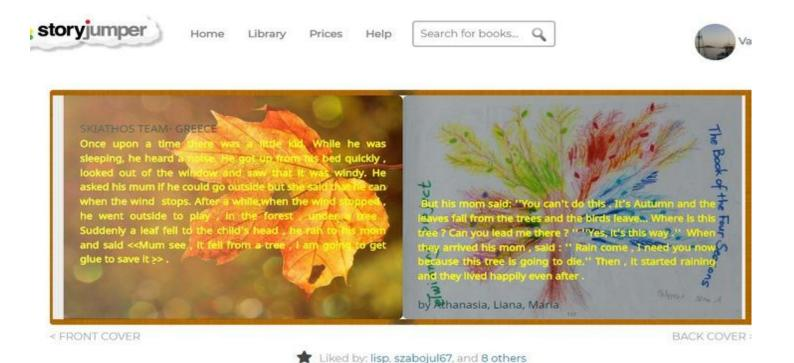
https://youtu.be/ShOx8Y1TQL4



# Throughout the school year we created "The Book of the Four Seasons". The Book is divided into four volumes:

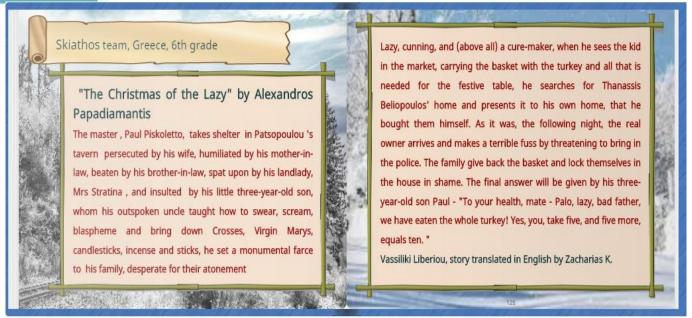
AUTUMN: the story was written by each class ( students played various roles: writer, translator, illustrator, etc)

https://www.storyjumper.com/book/read/72055245



2)WINTER: each class re-wrote a traditional story of their country. Students of the class were writers, translators, illustrators. Then each school drew a partner's story.

https://www.storyjumper.com/book/index/7 3734435





# Illustrating our partner's winter traditional story

#### Serife Ban

Everyone knows Serife Basi. Let's lister to her story. SETIFE Basi had married at the age of 16, but her incidence went to the military and never came back. She later remarried and had a daughter: She hamed his daughter Cir. SETIFC's new husband had lost an arm and a leg in battle. One day an announcement was made in the village. "One person from each sitage is the village will carry builds from the village to Kastermoni." Because SETIFE Basi's husband could not go all the way with one less. SETIFE Basi is some for the output.

The weather was very cold. She made her daughter a place between the bullets so that the baby would not get cold and wrapped her in a blanket.


There were two own in a tumbrel. After a write, one of the own became ill and did not want to wall. SPTIFE 8ac was replaced by ox himself but the road was very long and the weather was very cold and showy.

At one point she looked at her daughter, she was sleeping soundly. Serife Back was very tred and thought she had lost the corway in front of her. He no longer had the strength:

She loosed at his daughter one lest time and out himself on the side of the road in anowy weather and fell into a deep sleep. In the morning, the soldiers walking for the outliers found a densitic CaFE and soon saw the frozen body of this card that coins very close to the headquarters. The Serffle Back was martyred. Her daughter Birl was hungry and crying to suck his mather. Hearing the baby's crying, the soldiers found the baby among the bullets under the blanket and headed it over to the villagers who flued in the same village with his mother.

Written by Zewisco

Aygo GÜLTEKİN ÖZCAN Yurus Emre İlkOkulu Manavgat/ Antalya



3)SPRING: we created transnational groups, using two age tables (8-11), (12-15) divided in three sections each (school starts, school ends, school draws). Therefore, a school started writing the beginning of the story, a second school ended the story. Finally a third school drew the story.

https://www.storyjumper.com/book/read/76 257555/untitled

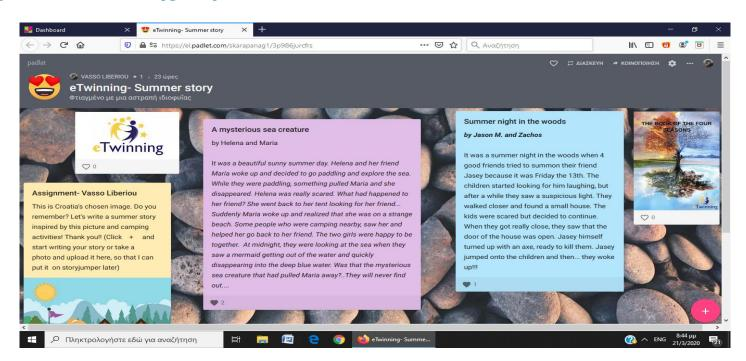







4)SUMMER: Each school used a picture picked up by a partner school in order to invent the story. Students wrote in English a story inspired by the image uploaded by a partner school.

https://www.storyjumper.com/book/read/79049885/5e51786950fb3



### Summer story



#### AN UNFORGETTABLE EXPERIENCE

by Eleana and Klevisa

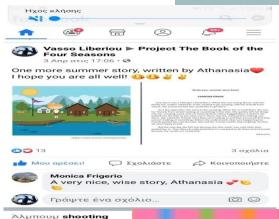
Last summer Elena, Eleana and Klevisa decided to go camping to the countryside for four days.

When that day came, the girls started happily for their destination. When they arrived to the camp, they were impressed of the beauty of the nature. Immediately the girls ran to set their tent and then they explored the attractive green area.

While the girls were walking, the sky was getting dark and they went back to their scene to sleep. Next day the girls woke up and they ate their breakfast. When they finished, they realised that behind some trees there was an abandoned cabin. In the beginning the girls didn't interested in the cabin but the second night they saw the lights in the cabin on.

Then the girls wondered about who was inside the cabin and they decided to watch the cabin all day. Suddenly they saw an old man to get out of the cabin. After the girls and the old man met. So, they hanged out but the other day the girls had to left.

Those three days were so exciting and fantastic for the



#### throop snooting

111

### **SUMMER STORY**

by Latica and Lana, 5th graders of Primary school ''Vladimir Nazor'',

Đakovo, CROATIA

Teacher: Željka Starčević

Picture: Primary School of Skiathos-

Greece

Teacher: Vasso Liberiou



### Summer is getting pretty close, and everyone loves summer!

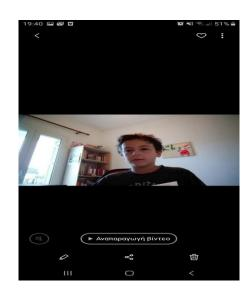
It's warm, actually pretty hot at some time!
People dress in loose clothes, loose pants, skirts and
they don't wear anything black, because black attracts
the sun! So, many people put on some white, baby pink
/blue or yellow clothes. Every child likes to go to
pools or on vacations! It's really refreshing to jump
into the pool! The best part of summer is hanging out
with friends! Latica and Lana are on the beach. They are
relaxing ant talking about the summer.

We created our Multilingual Audio Library. Students read a partner's story in their own language. They were free to choose an autumn, or winter, or spring, or summer story. Besides students said months and seasons in a partner's language. Each school made a video and all the videos were collected in an ebook made with Ourboox.

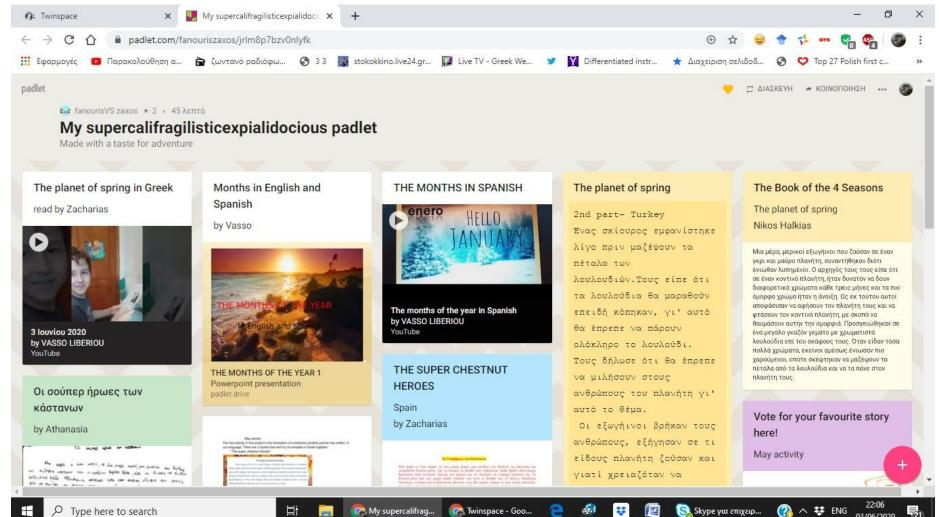
https://www.ourboox.com/books/multilingual-audio-library-of-seasons/

### **Videos:**

https://youtu.be/2I-jQLwOBy4 https://youtu.be/vHMdAdBW-Hk https://youtu.be/H\_nvIoBVIBw https://youtu.be/zHk4IEvreac



# Multilingual audiolibrary work



The project involved some subjects such as Languages, Art, Foreign Languages, Technology.

The topic - writing stories about the four seasons - was integrated in the school curriculum and students did most of the work during the lessons and at home with distance learning during the period of pandemic.

Students continued working on the project even though they were at home during the time of the Covid-19 pandemic. They had distance learning and worked with commitment and enthusiasm.





Which story shall we read for our etwinning partners?

Find the whole stories in the padlet, read them and then vote only one(1)

Share and invite
Subscribe to updates

Ideas

Pros and cons

Votes

Votes

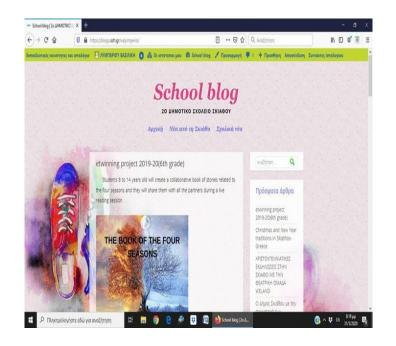
The planet of Spring
The planet of Spring
The planet of Spring
The planet of Spring
The planet of Spring
The planet of Spring
The planet of Spring
The planet of Spring
The planet of Spring
The planet of Spring
The planet of Spring
The spring
The spring
The spring
The spring
The spring
The spring
The spring
The spring
The spring
The spring
The spring
The spring
The spring
The spring
The spring
The spring
The spring
The spring
The spring
The spring
The spring
The spring
The spring
The spring
The spring
The spring
The spring
The spring
The spring
The spring
The spring
The spring
The spring
The spring
The spring
The spring
The spring
The spring
The spring
The spring
The spring
The spring
The spring
The spring
The spring
The spring
The spring
The spring
The spring
The spring
The spring
The spring
The spring
The spring
The spring
The spring
The spring
The spring
The spring
The spring
The spring
The spring
The spring
The spring
The spring
The spring
The spring
The spring
The spring
The spring
The spring
The spring
The spring
The spring
The spring
The spring
The spring
The spring
The spring
The spring
The spring
The spring
The spring
The spring
The spring
The spring
The spring
The spring
The spring
The spring
The spring
The spring
The spring
The spring
The spring
The spring
The spring
The spring
The spring
The spring
The spring
The spring
The spring
The spring
The spring
The spring
The spring
The spring
The spring
The spring
The spring
The spring
The spring
The spring
The spring
The spring
The spring
The spring
The spring
The spring
The spring
The spring
The spring
The spring
The spring
The spring
The spring
The spring
The spring
The spring
The spring
The spring
The spring
The spring
The spring
The spring
The spring
The spring
The spring
The spring
The spring
The spring
The spring
The spring
The spring
The spring
The

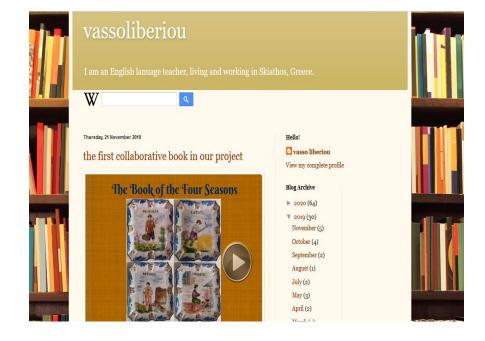
₹... 79% 🛍

22:14 ⊖

# Dissemination of the project







# Evaluation of the project

We made pictures of the stories written by our partner schools.

We translated stories written in different languages into our own language.

We read and said the seasons and months in different languages.

We created the Months and Seasons dictionary.

We constantly interacted with our project partners.

This project was perfect as an etwinning project.

It contributed a lot to my students.

Thank you so much

Reply • Quote

Münevver Cakır Ertekin - 05.06.2020 @ 23:20

♠ Back to forums

### **Page discussions**

A place to discuss pages. Note that a page threa your view permissions don't match the page view

#### Dear partners,

I am thankful to all of you for such a great project, incredible experience and amazing collaborative activities. Special thanks of course, to Monica and Judit for creating a well organised and interesting project for teachers and students. My students enjoyed writing stories for the 4 seasons, reading other partners' stories and using their knowledge of English to interact and present imaginative stories, multilingual dictionaries and creative games. Hope to see and work with you again in other etwinning projects in the future!

Reply • Quote • Edit • Delete

Vassiliki Liberiou - 06.06.2020 @ 21:07

### Hello dear Friends,

When i think to write something about this long experience of the project, i feel totally **HAPPY** and **HONOURED** to be a part of it!

Look at how we succeed! �� 💍 ♥ How good things are created! 🎖 🙎 I learnt many things such as using different web tools, some celebrations of other countries,...

This was my first year at my school. The students were new. Technologic devices and internet connection were not good enough. However, i did my best with students. This project make all the students excited. They didn't know what would

### **Project Evaluation by the teachers**

Here the teachers can share their thoughts about the project. Please, post your thoughts, your thank you's, your evaluation of the project...

23 replies

Last reply by Tülin AKTÜRK - 18.06.2020

### **Pages**

### 1. WELCOME TO OUR PROJECT

- 1.1 Project Presentation
- 1.2 Project Calendar
- 1.3 Our detailed plan
- 1.4 Our Project Netiquette
- 1.5 Progress
- 1.6 Our Project Webtools
- L 1.7 Project Summary

### 2. COLLABORATION

- 2.1 Organizing the project together
- 2.2 Our creative work at the beginning of the project

Archive

+ Create a page

### 10.2 Online meeting for the Project Evaluation

This is our online meeting for the Project Evaluation



Certificate of completion

# Certificate of Completion

This certificate is awarded to

Vassiliki Liberiou

for successful completion of

Project The Book of the Four Seasons

on Monday, June 15, 2020.

Certificate of Completion

This certificate is awarded to

Zacharias Karapanagiotis

for successful completion of

Project The Book of the Four Seasons

on Monday, June 15, 2020.

# Certificate of Completion

This certificate is awarded to

**FotisKoulea** 

for successful completion of

Project The Book of the Four Seasons

on Thursday, June 11, 2020.

We used different 2.0 web tools.

**Biteable: presentation and netiquette** 

**Kahoot: e-safety** 

**Trello: progress** 

Tricider: project planning and logo contest

LearningApps: games on seasons and on seasonal

celebrations

Google Maps: our countries on the map

Google Presentations: seasonals celebrations

**Book Creator: Multilingual Video Dictionary on months** 

and seasons

**StoryJumper: The Book of the Four Seasons** 

**Ourboox: Multilingual Audiolibrary** 









2<sup>nd</sup> Primary School of Skiathos-Greece **THANK YOU!!** 

