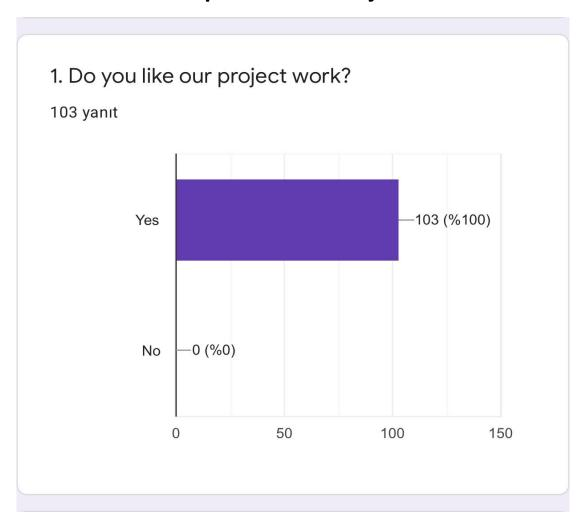
The opinions of the students in the project about the implemented Project



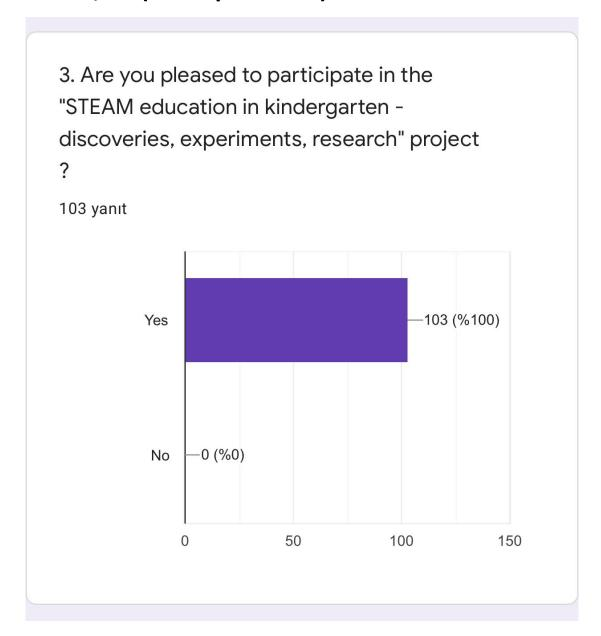
1. Question "Did you like our project work?" The answer to the question was: 100% yes



2. Question "Which work did you like the most in our project?"

The answer to the question was:
69% (72 respondents) Experiments
53,4% (55 respondents) Engineering Desing
54,4% (56 respondents) Technology Studies
50,5% (52 respondents) Art Studies
48,5% (50 respondents) Mathematics Studies

56,3% (58 respondents) Outdoor Activities 51,5% (53 respondents) Codeweek Studies



3. Question "Are you pleased to participate in the "STEAM education in kindergarten - discoveries, experiments, research" project?"

The answer to the question was: 100% yes



4. Question "Have you had a live connection with your other project partners in the project?"

The answer to the question was: 86,4% (89 respondents) yes

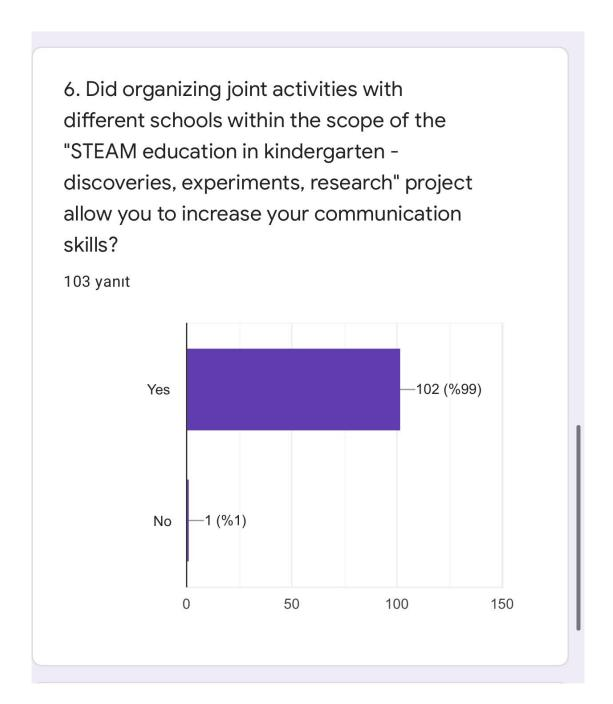
13,6% (14 respondents) no



5. Question "Have you collaborated with your friends in the project work?"

The answer to the question was: 98,1% (101 respondents) yes

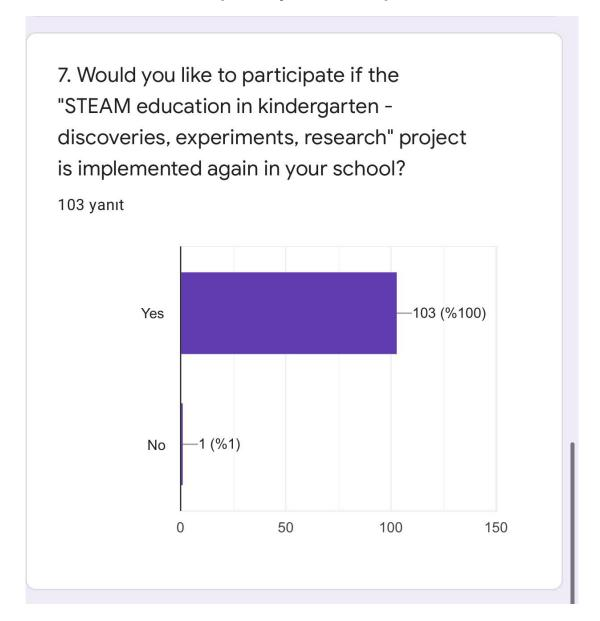
1,9% (2 respondents) no



6. Question "Did organizing joint activities with different schools within the scope of the "STEAM education in kindergarten - discoveries, experiments, research" project allow you to increase your communication skills?"

The answer to the question was: 99% (102 respondents) yes

1% (1 respondents) no



7. Question "Would you like to participate if the "STEAM education in kindergarten - discoveries, experiments, research" project is implemented again your school?"

The answer to the question was: 100% (103 respondents) yes

1% (1 respondents) no