Results

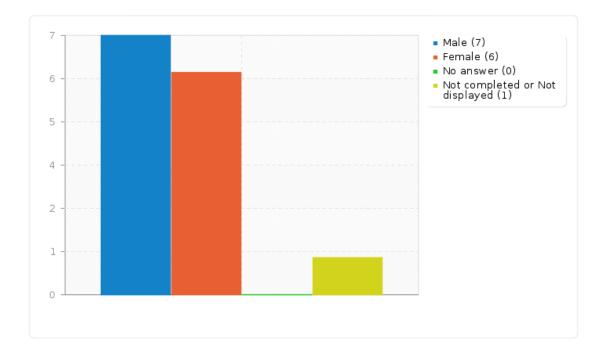
Survey 583988

Number of records in this query:	14
Total records in survey:	14
Percentage of total:	100.00%

Field summary for MF

Answer	Count	Percentage
Male (A1)	7	50.00%
Female (A2)	6	42.86%
No answer	0	0.00%
Not completed or Not displayed	1	7.14%

Field summary for MF



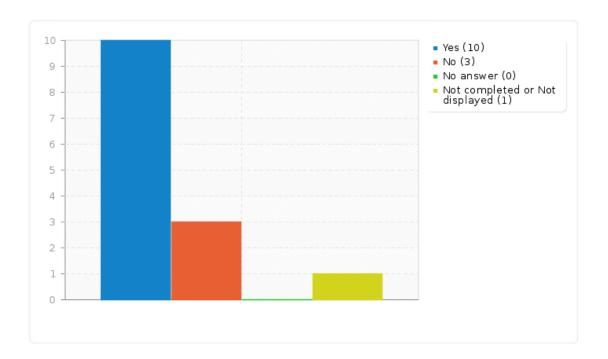
Field summary for LearnPhysics

Do you like to learn physics?

Answer	Count	Percentage
Yes (Y)	10	71.43%
No (N)	3	21.43%
No answer	0	0.00%
Not completed or Not displayed	1	7.14%

Field summary for LearnPhysics

Do you like to learn physics?



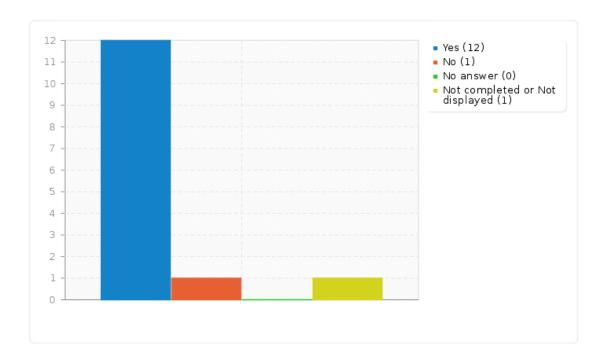
Field summary for Physicdifficult

Is physics difficult for you?

Answer	Count	Percentage
Yes (Y)	12	85.71%
No (N)	1	7.14%
No answer	0	0.00%
Not completed or Not displayed	1	7.14%

Field summary for Physicdifficult

Is physics difficult for you?



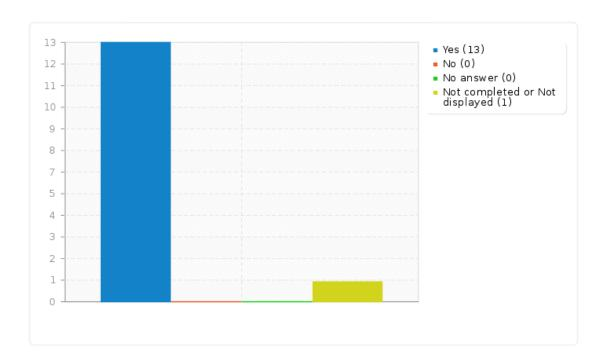
Field summary for LearnMath

Do you like to learn mathematics?

Answer	Count	Percentage
Yes (Y)	13	92.86%
No (N)	0	0.00%
No answer	0	0.00%
Not completed or Not displayed	1	7.14%

Field summary for LearnMath

Do you like to learn mathematics?



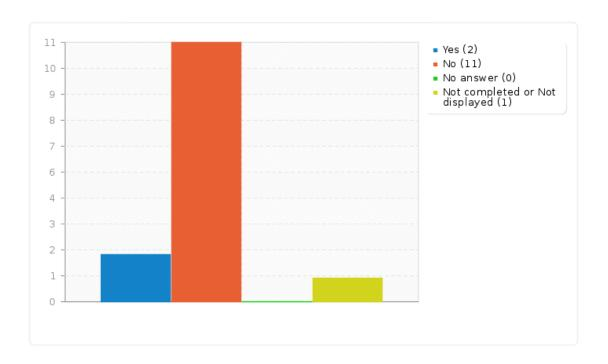
Field summary for Mathdifficult

Is mathematics difficult for you?

Answer	Count	Percentage
Yes (Y)	2	14.29%
No (N)	11	78.57%
No answer	0	0.00%
Not completed or Not displayed	1	7.14%

Field summary for Mathdifficult

Is mathematics difficult for you?



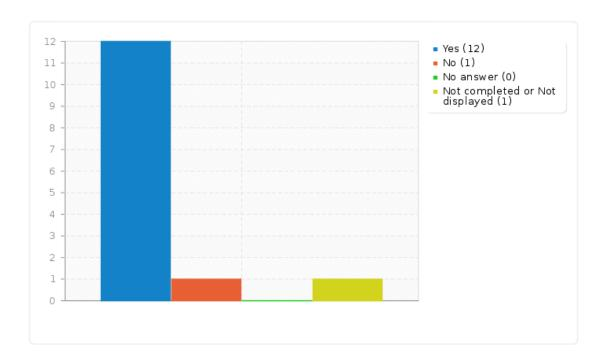
Field summary for Learndigitaltech

Have you learnt new digital technologies during this project?

Answer	Count	Percentage
Yes (Y)	12	85.71%
No (N)	1	7.14%
No answer	0	0.00%
Not completed or Not displayed	1	7.14%

Field summary for Learndigitaltech

Have you learnt new digital technologies during this project?



Field summary for UseOER

Have you used OER (Open Educational Resources) sources during the project?

Answer	Count	Percentage
Yes (Y)	11	78.57%
No (N)	2	14.29%
No answer	0	0.00%
Not completed or Not displayed	1	7.14%

Field summary for UseOER

Have you used OER (Open Educational Resources) sources during the project?

